









#### PERSONAL SPAS

#### PERFECTED

Occasionally a product design comes along that is so uniquely matched to it's purpose that you must say – this is perfect.

The all new Bullfrog Spas combine the patented JetPak Therapy System™, cuttingedge engineering, daring design, comfort and unmatched quality. The result: the personal spa, perfected.

Discover how Bullfrog Spas is engineering your perfect spa experience.





### PEACE THROUGH

**ENGINEERING** 



## CLOUDCONTROL

**EVERYWHERE...** 

#### **CONTROL & MONITOR**

With Bullfrog Spas' exclusive CloudControl app you can control and monitor your spa from anywhere with your smartphone or app-enabled device. Adjust settings from the comfort of your living room. Check on your spa while on vacation. Dial up the perfect temperature from work.

Spa ownership is now easier than ever.

ANYWHERE...



\*CloudControl WiFi module optional on A & R Series spas. Standard data rates apply. Subscription cloud service free during first year of ownership.

#### SOOTHING

#### SOUND

Relaxation, therapy, and good times are all enhanced by your soundtrack.

Bullfrog Spas' Elite Audio System includes seat surround speakers and a powered sub-woofer to immerse you with rich high-quality sound. Protect and charge your iPod, iPhone, or other digital music player right in the spaside water-proof housing. Or, simply connect via Bluetooth and stream your favourite playlists.



Standard on A Series. Optional on R Series.







#### JETPAK THERAPY

#### SYSTEM™

You deserve the best spa experience, and that means a spa that is personalised just for you.

Bullfrog Spas created the JetPak Therapy System to allow you to fit your spa to your body and lifestyle. Only Bullfrog Spas let you select your perfect massages, move them from seat to seat, and upgrade at any time.

#### JETPAK THERAPY SYSTEM



O PLUMBING

100%
PERFORMANCE

The plumbing used in other spas is inefficient, expensive, and unreliable. Bullfrog Spas' exclusive H<sub>2</sub>Air Manifold is one simple self-contained seatback unit. The result is far less plumbing, greater efficiency, and optimal performance.

## DIALED IN

Every aspect of the JetPak Therapy System was re-imagined and re-engineered to deliver the best personalised therapy and performance. With JetPaks® you are in complete control of your massage experience.





# A SERIES PREMIUM LUXURY





#### \*\*\*\*

Advanced and stylish, yet elegantly simple, the A Series sets a new standard in spa excellence.



SIZE 2390mm x 2390mm x 970mm

WATER CAPACITY 1998 liters

DRY WEIGHT 344 kg

FILLED WEIGHT 2342 kg

JETPAKS 6

INDUSTRIAL PUMPS 2 ECO FILTRATION PUMP 1

comfort pillows

available seats

A-touch display (optional on all A-Series spas)





**SIZE** 2390mm x 2390mm x 970mm

WATER CAPACITY 1908 liters

DRY WEIGHT 353 kg

FILLED WEIGHT 2261 kg

JETPAKS 6

INDUSTRIAL PUMPS 2

ECO FILTRATION PUMP 1

6

custom JetPaks



available seats

2

auxilliary remotes



**SIZE** 2390mm x 2390mm x 970mm

WATER CAPACITY 1938 liters

DRY WEIGHT 346 kg

FILLED WEIGHT 2284 kg


JETPAKS 5

INDUSTRIAL PUMPS 2

ECO FILTRATION PUMP 1

# A8D





**A** 7

SIZE 2240mm x 2240mm x 910mm

WATER CAPACITY 1643 liters
DRY WEIGHT 300 kg

FILLED WEIGHT 1943 kg

JETPAKS 5

INDUSTRIAL PUMPS 2 ECO FILTRATION PUMP 1



8 available seats

per month EST\*

\*Estimated monthly operating cost based on \$.21 per kw/h, 16°C ambient temperature, 38°C water temperature and CEC reported data.







SIZE 2240mm x 2240mm x 910mm

WATER CAPACITY 1666 liters
DRY WEIGHT 308 kg
FILLED WEIGHT 1976 kg

JETPAKS 5
INDUSTRIAL PUMPS 2
ECO FILTRATION PUMP 1

A7L

2 antains ch

captains chairs

6 available seats

1 full comfort lounge



# A6L

SIZE 2030mm x 2240mm x 860mm

WATER CAPACITY 1324 liters

DRY WEIGHT 261 kg

FILLED WEIGHT 1585 kg

JETPAKS 4

INDUSTRIAL PUMPS 1

ECO FILTRATION PUMP 1

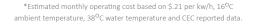
1

#### Cascadia water feature



6 available seats

\$23 per month EST\*







SIZE 2240mm x 2240mm x 860mm

WATER CAPACITY 1324 liters
DRY WEIGHT 261 kg
FILLED WEIGHT 1585 kg

JETPAKS 4

INDUSTRIAL PUMPS 1
ECO FILTRATION PUMP 1

**A**6

Full Colour Control Pad

6 available seats

exterior sconce lights
(standard on all A Series spas)





# A5L

**SIZE** 1730mm x 2130mm x 790mm

WATER CAPACITY 920 liters
DRY WEIGHT 206 kg
FILLED WEIGHT 1126 kg

JETPAKS INDUSTRIAL PUMPS

3

premium lit beverage bays .....



3 available seats

2 speed pump





### CUSTOMISATION

VERSA™

**V** Tension Relief

The Versa Jetpak utilises a diverse array of jetting to move tension downward in a soothing V formation.



ALLEVIATE™
Perfectly Aligned Therapy



PULSATOR™ Comfortable Rhythmic Massage



ACUTHERAPY™ Focused Stress Relief

The Alleviate JetPak features 8 bio-aligned medium pressure jets with a steady-stream massage for a unique whole-back sensation.

The Pulsator JetPak features 6 rotating dual pulse jets to provide comfortable rhythmic full-back therapy.

The AcuTherapy JetPak combines deep-relief jets for the upper and lower back muscles and a medium pressure massage for the mid back.



GYROSSAGE™
Peaceful Rhythmic Sensation



RELIEVER™ Maximum Relief



DEEPRELIEF™ Deep Tension Relief

The Gyrossage JetPak utilises 5 rotating single pulse jets to provide a rhythmic kneading massage for your entire back.

The Reliever JetPak combines a deep steady massage in the lower back with a medium-pressure kneading of upper obliques.

The DeepRelief JetPak provides a steady penetrating whole-back massage for maximum tension relief.





NECKBLASTER™ Maximum Stress Relief RAINSHOWER™ Smooth Soothing Sensation

The Oscillator JetPak provides a unique wide-coverage kneading massage to soothe all key regions of your back.

**Ultimate Kneading Massage** 

OSCILLATOR™

The NeckBlaster JetPak provides a one-of-a-kind massage. With the most penetrating neck and shoulder jets of any JetPak, along with a complete-back array of single pulse jets, you'll get a powerful massage that eliminates built up tension in neck and shoulder muscles.

The RainShower JetPak features 42 of Bullfrog Spas' exclusive Shower Jets aligned for a smooth caressing whole-back massage.



The SpinalHealth JetPak provides a steady deep-penetrating massage for the upper and lower spinal muscles.

The Spinalssage JetPak provides a simple, yet highly effective, dual pulse massage for your spinal region.

The Wellness JetPak combines 3 unique jet types to create an amazing whole-back massage experience.



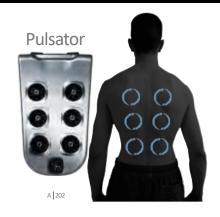
The Lumbar JetPak targets key pressure points in your lower back with a deep-pressure penetrating hydromassage, combined with a rhythmic dual pulse massage for the upper back muscles.

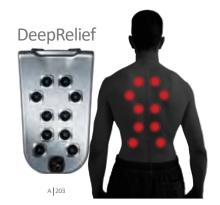
The FibroTherapy JetPak is engineered to provide a unique kneading action to relax your lower back with deep-penetrating therapy in the area of your thoracic vertebrae.

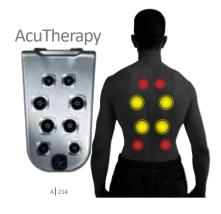
The NeckMasseuse JetPak combines a targeted deep-pressure massage for relief of neck, shoulder, and upper back tension with the rhythmic massage of 3 large rotating single-pulse jets.

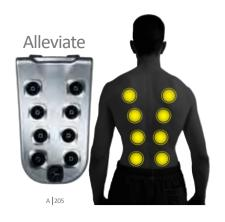
#### JetPak® Range - Portable Spas

















#### MASSAGE TYPE

Powerful DeepRelief Jets





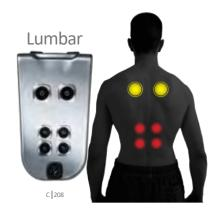














\*NeckBlaster and NeckMasseuse not available in matte black JetPaks.

- Rhythmic Single Pulse Jets
- Rapid Dual Pulse Jets

- Soothing RainShower Jets
- DeepRelief Neck Jets



# R SERIES AFFORDABLE LUXURY

#### \*\*\*

Stunning design with uncompromising quality. The most fully featured spa in its class.

### R8L





SIZE 2160mm x 2160mm x 960mm

WATER CAPACITY 1983 liters

DRY WEIGHT 343 kg

FILLED WEIGHT 2326 kg

ETPAKS 4

NDUSTRIAL PUMPS

### SERIES

AFFORDABLE LUXURY



8 available seats



SIZE 2160mm x 2160mm x 960mm

WATER CAPACITY 1983 liters
DRY WEIGHT 343 kg

FILLED WEIGHT 2326 kg

JETPAKS 4

INDUSTRIAL PUMPS 2

### R7L



SIZE 2240mm x 2240mm x 910mm

WATER CAPACITY 1613 liters

DRY WEIGHT 308 kg

FILLED WEIGHT 1921 kg

JETPAKS 4

INDUSTRIAL PUMPS 2

All R Series come with Stainless Steel Jets and Acrylic JetPaks

R

6 available seats

### SERIES

**AFFORDABLE LUXURY** 



8 available seats



SIZE 2240mm x 2240mm x 910mm

WATER CAPACITY 1635 liters
DRY WEIGHT 300 kg
FILLED WEIGHT 1935 kg

JETPAKS 4

INDUSTRIAL PUMPS 2

R6L R



SIZE 2030mm x 2240mm x 860mm

WATER CAPACITY 1295 liters
DRY WEIGHT 261 kg
FILLED WEIGHT 1556 kg

JETPAKS 3

INDUSTRIAL PUMPS 1

5 available seats

### SERIES

AFFORDABLE LUXURY



6 available seats

R6



SIZE 2030mm x 2240mm x 860mm

WATER CAPACITY 1295 liter
DRY WEIGHT 261 kg
FILLED WEIGHT 1556 kg

JETPAKS 3

INDUSTRIAL PUMPS 1

### R5L

### RSERIES

AFFORDABLE LUXURY



1730mm x 2130mm x 790mm

WATER CAPACITY 890 liters

DRY WEIGHT 206 kg

SIZE

FILLED WEIGHT 1196 kg

JETPAKS 2

INDUSTRIAL PUMPS 1

3 available seats







# STIL CONTEMPORARY LUXURY





#### \*\*\*\*

Elegantly modern, STIL™ represents a new concept in holistic wellness and contemporary spa design. Understated elegance and clean lines the STIL™ is unlike any other spa in the market today.

### STIL7

**SIZE** 2.24m x 2.13m x 860m

WATER CAPACITY 1488 liters

DRY WEIGHT 299 kg

FILLED WEIGHT 1787 kg

INDUSTRIAL PUMPS 1

3 custom JetPaks



available seats

**\_** STIL™ waterfall



### STIL5

**SIZE** 1.69m x 2.08m x 790m

WATER CAPACITY 947 liters

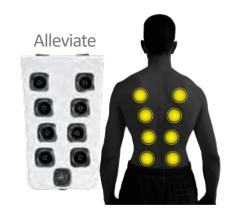
DRY WEIGHT 207 kg

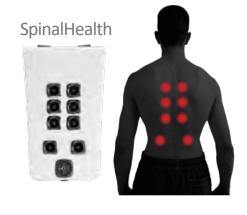
FILLED WEIGHT 1456 kg

INDUSTRIAL PUMPS 1

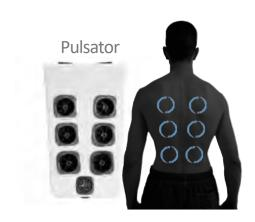


#### JetPaks® STIL













#### MASSAGE TYPE



Kneading Oscillator Jets

Relaxing FirmRelief Jets



Rapid Dual Pulse Jets

Soothing RainShower Jets

DeepRelief Neck Jets

<sup>\*</sup>NeckBlaster and NeckMasseuse not available in matte black JetPaks.





# SVINSPAS PREMIUM LUXURY





#### \*\*\*\*

Exercise in your own private, convenient and relaxed environment. Swim Spas provide the perfect alternative to a pool.



### 254

advanced 3400 litres per minute swim



available seats

SIZE 5800mm x 2300mm x 1320mmm

WATER CAPACITY 8000 liters

DRY WEIGHT 950 kg

FILLED WEIGHT 8950 kg

INDUSTRIAL PUMPS 4

ECO FILTRATION PUMP 1

### 252



SIZE 5800mm x 2300mm x 1320mmm

WATER CAPACITY 8000 liters
DRY WEIGHT 950 kg

FILLED WEIGHT 8950 kg

INDUSTRIAL PUMPS ECO FILTRATION PUMP available seats

251

2 lounges

### 5800mm length



SIZE 5800mm x 2300mm x 1320mmm


WATER CAPACITY 8000 liters
DRY WEIGHT 950 kg
FILLED WEIGHT 8950 kg

INDUSTRIAL PUMPS

#### EFFICIENCY PERFECTED







**THAN** TAKING A WARM

\*Comparison based on filling a standard sized bath tub half way every day over a 5 month period. **BATH** 

to average energy use of spas of approximate size. (Plus or minus 70 litres)

#### UNMATCHED QUALITY

Our commitment to quality begins with the solid ABS EnduraBase<sup>™</sup> foundation. The 100% wood-free EnduraFrame support structure is precision-built with a composite material that is impervious to moisture. Other conventional spas still use wood or metal framing that can rot, warp, or corrode. With a Bullfrog Spa, you have no need to worry about the elements.

The ultra-durable 3 layer spa shell is designed to last a lifetime. This incredibly strong shell is further supported by energy smart, full foam insulation. In all areas of design and manufacturing your Bullfrog Spa is built to last and is backed by our comprehensive warranty.

**R SERIES** 

1 yr.

#### **WARRANTY**

EnduraFrame & Base	Life	Life
Shell Structure	10 yrs.	7 yrs.
Shell Surface	2 yrs.	2 yrs.
Components JetPaks Cabinet	2 yrs.	2 yrs.

1 yr.

**A** SERIES

Wood-Free EnduraFrame™



Full Foam Insulation

High-Density Polyurethane

•••• ABS Rigidiser

Acrylic Spa Shell



Lighting Stereo System

Ozone System

#### SPA OPTIONS

<b>INTERIOR FEATURES</b>	A Series	R Series	STIL	Swim Spas	DESCRIPTION
--------------------------	----------	----------	------	-----------	-------------

				- 1	
JetPak Therapy System	Standard	Standard	Standard	N/A	Choose from 16 unique JetPaks to customise your spa. JetPaks can be interchanged at any time.
Durable 3-Layer Spa Shell	Standard	Standard	Standard	Standard	Beautiful acrylic surface is chemically bonded to a tough ABS layer and then backed with a dense
				Fibreglass	coat of polyurethane rigidiser.
Wood-Free EnduraFrame	Standard	Standard	Standard	Standard	This precision-formed ABS frame is strong, durable, and moisture proof. No rotting or warping.
				Metal	
Electronic Spa Control	Standard	Standard	N/A	Standard	USA made Balboa control systems feature color screens (A900) and easy menu driven control of
	All-Touch	R600		Spa Touch	your spa.
Auxiliary Jet Control	Standard	N/A	N/A	Standard	Turn on jets to low or high from any place in the spa with these simple one-touch control buttons.
Brushed Stainless Steel Jets	Standard	Standard	Standard	Polished	Enhance the look of your spa with beautiful brushed stainless steel jet faces.
Interior LED Mood Lighting	Standard	Standard	Standard	Standard	Improve your relaxation experience with multi-colored in-spa LED lighting. Multiple modes for
					solid colours, fading in and out, or quickly changing colours to suit your preferences.
Touch Control	Optional	N/A	Standard	N/A	A full colour, touch controller that provides simple, and intuitive spa control.
Perimeter Cup Holders	Standard	Standard	N/A	N/A	Your A series cup holders are visible, even at night, with a lighted JetPak logo.
	Backlit				
Water Feature	Standard	Standard	Standard	Standard	Enjoy the soothing sounds of falling water and fun with a Cascadia waterfall or pop-up water feature
	Cascadia	pop-up			
ComfortFit Pillows	Premier	Standard	Standard	Standard	Comfort engineered spa pillows designed to support your relaxation position.
Elite Audio System	Optional	Optional	Optional	Optional	Rich quality sound with a powered sub-woofer, in-spa speakers, compatibility with multiple digital
					music players, Bluetooth, wireless remote, FM radio.

EXTERIOR FEATURES	A Series	R Series	STIL	Swim Spas	DESCRIPTION
EnduraBase	Standard	Standard	Standard	Standard	ABS base is moisture proof and 100% wood-free. Includes convenient electrical chase ways,
					screens to keep out pests, molded hand holds, and an easy exterior drain.
Energy Smart	Standard	Standard	Standard	Optional	Less plumbing in our design allows for more polyurethane insulation, which fills all dead air
Full Foam Insulation					spaces and creates a higher R-value to lock in heat.
EternaWood Cabinet	Standard	Standard	Standard	Standard	100% wood-free spa cabinet. Weather resistant and requires no maintenance.
Exterior LED Lighting	Standard	N/A	Standard	N/A	LED sconce exterior lights are an important safety feature for nighttime spa use.

EQUIPMENT FEATURES	A Series	R Series	STIL	Swim Spas	DESCRIPTION
2.5 HP/4.8 BHP Industrial Jet Pumps	Standard	Standard	Standard	Standard	Industrial-grade pumps operate longer, quieter and use less energy.
WellSpring Water Care System	N/A	Standard	N/A	N/A	Designed to provide the optimum amount of circulation and filtration. Includes 2 oversized spa filters that are protected by Microban Antimicrobial Technology which inhibits the growth of harmful bacteria for maximum water purity.
WellSpring Filtration Pump	Standard	Optional	Standard	Standard	Dedicated and programmable filtration pump improves water quality with virtually silent operation. (N/A model A5L & R5L)
WellSpring High-Output Ozone	Standard	Standard	Standard	Standard	Featuring Advanced Plasma Gap technology that consistently helps keep your spa clean while reducing the need for other spa care products.
CloudControl <sup>TM</sup>	Optional	Optional	Optional	Optional	An Android or iOS app allows you to operate your spa from your smartphone or Wi-Fi enabled device. Monitor and control your spa from anywhere in the world.
CoverMate   Cover Lifter	Optional	Optional	Optional	N/A	The CoverMate Cover Lifter makes it easy for even one person to lift your spa cover. Also creates a privacy shield on one side when in the lifted position.
DuraSteps	Optional	Optional	Optional	Optional	Durable composite steps in coordinating colors make it easy and safe to get in and out of your spa.

#### A SERIES



2390mm x 2390mm x 970mm Power Required 32 amps

#### A8L



2390mm x 2390mm x 970mm Power Required 32 amps

# ASD

2390mm x 2390mm x 970mm Power Required 32 amps



2240mm x 2240mm x 910mm Power Required 32 amps

#### R SERIES



2240mm x 2240mm x 910mm Power Required 32 amps

#### R8L



2240mm x 2240mm x 910mm Power Required 32 amps

#### R7



2240mm x 2240mm x 910mm Power Required 32 amps

#### R7L



2240mm x 2240mm x 910mm Power Required 32 amps

#### A7L



2240mm x 2240mm x 910mm Power Required 32 amps

#### A6L



2030mm x 2240mm x 860mm Power Required 23 amps

#### A5L



1730mm x 2130mm x 790mm Power Required 23 amps

#### STIL7



2240mm x 2130mm x 860mm Power Required 23 amps

#### R6L



2030mm x 2240mm x 860mm Power Required 23 amps

#### R5L



1730mm x 2130mm x 790mm Power Required 23 amps

#### STIL5



1690mm x 2080mm x 790mm Power Required 23 amps

#### Swim Spa 254



5800mm x 2300mm x 1320mm Power Required Fully Loaded 63 amps Load Shed 38 amps

#### Swim Spa 252



5800mm x 2300mm x 1320mm Power Required Fully Loaded 44 amps Load Shed 26 amps

#### Swim Spa 251



5800mm x 2300mm x 1320mm Power Required Fully Loaded 34 amps Load Shed 26 amps

#### **Colour Selection**

#### Customise Your Bullfrog Spa with Your Choice of Colours

Bullfrog Spas are all about creating your perfect personal spa experience. This doesn't just apply to our JetPak Therapy System. You will also be able to choose from a full range of beautiful colour choices to suit your landscape, home, and personal tastes. Choose the spa shell colour, cabinet colour and hard cover colour you like and make your spa the perfect expression of your style.

#### Spa Interior & JetPaks



#### Swim Spa Interior









#### Spa Industries Global

6-16 Keppel Drive, Hallam, Victoria Australia 3803 Tel: +61 3 9702 3144 Fax: +61 3 9702 3540

www.spaindustries.com.au

Specifications subject to change without notice ©2017 Bullfrog International, LC. All rights reserved

Protected by Multiple Patents Worldwide Product of North America

Available at



Your Authorised Bullfrog Spas Dealer

www.justspas.com.au 1300 JUST SPAS